

# Cree® XLamp® CXA2520 LED



#### PRODUCT DESCRIPTION

The XLamp CXA2520 LED array expands Cree's family of high-flux, multi-die arrays, offering high performance in an easy-to-use platform. With XLamp lighting-class reliability, the CXA2520's uniform emitting surface enables both non-directional directional and lighting applications and luminaire designs. Available in 2-step and 4-step color consistency, featuring a 19-mm optical source, the CXA2520 brings new levels of flux and efficacy to this form factor.

The CXA LED Design Guide provides basic information on the requirements to use the CXA2520 LED successfully in luminaire designs.<sup>1</sup>

#### **FEATURES**

- Available in ANSI white bins as well as 4-step and 2-step EasyWhite® bins at 2700 K, 3000 K, 3500 K, 4000 K and 5000 K CCT
- Available in ANSI white bins as well as 4-step EasyWhite bins at 5700 K and 6500 K CCT
- Available in 70-, 80-, 90- and 93-minimum CRI options
- Forward voltage: 36 V
- 85 °C binning and characterization
- Maximum drive current:
   1250 mA
- 115° viewing angle, uniform chromaticity profile
- Top-side solder connections
- Thermocouple attach point
- NEMA SSL-3 2011 standard flux bins
- RoHS- and REACh-compliant
- UL-recognized component (E349212)

#### **TABLE OF CONTENTS**

Characteristics 2
Operating Limits2
Flux Characteristics, EasyWhite
Order Codes and Bins 3
Flux Characteristics, ANSI White
Order Codes and Bins 6
Relative Spectral Power Distribution . 9
Electrical Characteristics 9
Relative Luminous Flux10
Typical Spatial Distribution11
Performance Groups - Brightness11
Performance Groups - Chromaticity.12
Cree EasyWhite Bins Plotted on the
1931 CIE Color Space14
Cree ANSI White Bins Plotted on
the 1931 CIE Color Space15
Bin and Order Code Formats16
Mechanical Dimensions16
Thermal Design17
Notes18
Packaging19

WWW.CREE.COM/XLAMP



<sup>1</sup> Cree XLamp CXA LED Design Guide, Design Guide DG02, www.cree.com/ xlamp\_app\_notes/cxa\_design\_guide



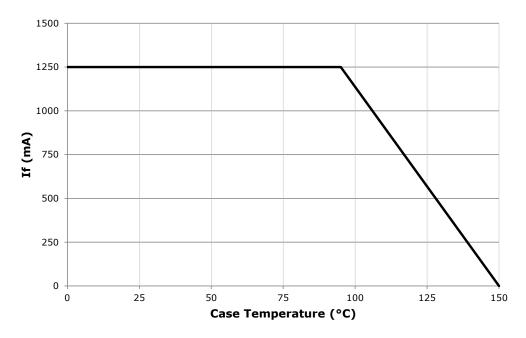
#### **CHARACTERISTICS**

Characteristics	Unit	Minimum	Typical	Maximum
Viewing angle (FWHM)	degrees		115	
ESD withstand voltage (HBM per Mil-Std-883D)	V			8000
DC forward current	mA			1250*
Reverse current	mA			0.1
Forward voltage (@ 550 mA, 85 °C)	V		36	
Forward voltage (@ 550 mA, 25 °C)	V			42

<sup>\*</sup> Refer to the Operating Limits section.

#### **OPERATING LIMITS**

The maximum current rating of the CXA2520 is dependent on the case temperature (Tc) when the LED has reached thermal equilibrium under steady-state operation. Please refer to the Mechanical Dimensions section on page 16 for the location of the Tc measurement point.





## FLUX CHARACTERISTICS, EASYWHITE ORDER CODES AND BINS ( $I_F = 550 \text{ mA}$ , $T_J = 85 \text{ °C}$ )

The following tables provide order codes for XLamp CXA2520 LEDs. For a complete description of the order code nomenclature, please reference Bin and Order Code Formats (page 16).

ССТ			Base Order Codes Min. Luminous Flux @ 550 mA		2.	-Step Order Code	4-Step Order Code		
Range	Min	Тур	Group	Flux (lm) @ 85 °C	Flux (lm) @ 25 °C*	Chromaticity Region		Chromaticity Region	
			Q4	2260	2560				CXA2520-0000-000N00Q465F
	70	75	R2	2420	2741			65F	CXA2520-0000-000N00R265F
6500 K			R4	2600	2916				CXA2520-0000-000N00R465F
6500 K			Q2	2100	2379				CXA2520-0000-000N0HQ265F
	80		Q4	2260	2560			65F	CXA2520-0000-000N0HQ465F
			R2	2420	2741				CXA2520-0000-000N0HR265F
			Q4	2260	2560				CXA2520-0000-000N00Q457F
	70 7	0 75	R2	2420	2741			57F	CXA2520-0000-000N00R257F
5700 K			R4	2600	2916				CXA2520-0000-000N00R457F
3700 K			Q2	2100	2379				CXA2520-0000-000N0HQ257F
	80		Q4	2260	2560			57F	CXA2520-0000-000N0HQ457F
			R2	2420	2741				CXA2520-0000-000N0HR257F
			Q4	2260	2560		CXA2520-0000-000N00Q450H		CXA2520-0000-000N00Q450F
	70	75	R2	2420	2741	50H	CXA2520-0000-000N00R250H	50F	CXA2520-0000-000N00R250F
			R4	2600	2916		CXA2520-0000-000N00R450H		CXA2520-0000-000N00R450F
			Q2	2100	2379		CXA2520-0000-000N0HQ250H		CXA2520-0000-000N0HQ250F
5000 K	80		Q4	2260	2560	50H	CXA2520-0000-000N0HQ450H	50F	CXA2520-0000-000N0HQ450F
			R2	2420	2741		CXA2520-0000-000N0HR250H		CXA2520-0000-000N0HR250F
			N4	1710	1937		CXA2520-0000-000N0UN450H		CXA2520-0000-000N0UN450F
	90	95	P2	1830	2073	50H	CXA2520-0000-000N0UP250H	50F	CXA2520-0000-000N0UP250F
			P4	1965	2226		CXA2520-0000-000N0UP450H		CXA2520-0000-000N0UP450F

- Cree maintains a tolerance of ±7% on flux and power measurements, ±0.005 on chromaticity (CCx, CCy) measurements and a tolerance of ±2 on CRI measurements.
- \* Flux values @ 25 °C are calculated and for reference only.



# FLUX CHARACTERISTICS, EASYWHITE ORDER CODES AND BINS ( $I_F = 550$ mA, $T_J = 85$ °C) - CONTNUED

сст	С	RI	Base Order Codes Min. Luminous Flux @ 550 mA		2.	2-Step Order Code		4-Step Order Code		
Range	Min	Тур	Group	Flux (lm) @ 85 °C	Flux (lm) @ 25 °C*	Chromaticity Region		Chromaticity Region		
			Q2	2100	2379		CXA2520-0000-000N00Q240H		CXA2520-0000-000N00Q240F	
	70 75	75	Q4	2260	2560	40H	CXA2520-0000-000N00Q440H	40F	CXA2520-0000-000N00Q440F	
			R2	2420	2741		CXA2520-0000-000N00R240H		CXA2520-0000-000N00R240F	
			Q2	Q2 2100 2379 CXA2520-0000-000N0HQ240H		CXA2520-0000-000N0HQ240F				
4000 K	80		Q4	2260	2560	40H	CXA2520-0000-000N0HQ440H	40F	CXA2520-0000-000N0HQ440F	
			R2	2420	2741		CXA2520-0000-000N0HR240H		CXA2520-0000-000N0HR240F	
			N2	1590	1801		CXA2520-0000-000N0UN240H		CXA2520-0000-000N0UN240F	
	90	95	N4	1710	1937	40H	CXA2520-0000-000N0UN440H	40F	CXA2520-0000-000N0UN440F	
			P2	1830	2073		CXA2520-0000-000N0UP240H		CXA2520-0000-000N0UP240F	
			P4	1965	2226	35H	CXA2520-0000-000N00P435H	35F	CXA2520-0000-000N00P435F	
	80		Q2	2100	2379		CXA2520-0000-000N00Q235H		CXA2520-0000-000N00Q235F	
3500 K			Q4	2260	2560		CXA2520-0000-000N00Q435H		CXA2520-0000-000N00Q435F	
3300 K			M4	1485	1685		CXA2520-0000-000N0YM435H		CXA2520-0000-000N0YM435F	
	93	95	N2	1590	1801	35H	CXA2520-0000-000N0YN235H	35F	CXA2520-0000-000N0YN235F	
			N4	1710	1937		CXA2520-0000-000N0YN435H		CXA2520-0000-000N0YN435F	
			P4	1965	2226		CXA2520-0000-000N00P430H		CXA2520-0000-000N00P430F	
	80		Q2	2100	2379	30H	CXA2520-0000-000N00Q230H	30F	CXA2520-0000-000N00Q230F	
			Q4	2260	2535		CXA2520-0000-000N00Q430H		CXA2520-0000-000N00Q430F	
			N2	1590	1801		CXA2520-0000-000N0UN230H		CXA2520-0000-000N0UN230F	
3000 K	90	95	N4	1710	1937	30H	CXA2520-0000-000N0UN430H	30F	CXA2520-0000-000N0UN430F	
			P2	1830	2073		CXA2520-0000-000N0UP230H		CXA2520-0000-000N0UP230F	
			M2	1380	1563		CXA2520-0000-000N0YM230H		CXA2520-0000-000N0YM230F	
	93	93	95	M4	1485	1682	30H	CXA2520-0000-000N0YM430H	30F	CXA2520-0000-000N0YM430F
			N2	1590	1801		CXA2520-0000-000N0YN230H		CXA2520-0000-000N0YN230F	

- Cree maintains a tolerance of ±7% on flux and power measurements, ±0.005 on chromaticity (CCx, CCy) measurements and a tolerance of ±2 on CRI measurements.
- \* Flux values @ 25 °C are calculated and for reference only.



# FLUX CHARACTERISTICS, EASYWHITE ORDER CODES AND BINS (I $_{\scriptscriptstyle F}$ = 550 mA, T $_{\scriptscriptstyle J}$ = 85 °C) - CONTNUED

ССТ	CCT Range Min Ty		Base Order Codes Min. Luminous Flux @ 550 mA		2-Step Order Code		4-Step Order Code			
Range			Group	Flux (lm) @ 85°C	Flux (lm) @ 25 °C*	Chromaticity Region		Chromaticity Region		
			P2	1830	2073		CXA2520-0000-000N00P227H		CXA2520-0000-000N00P227F	
	80		P4	1965	2226	226 27H	CXA2520-0000-000N00P427H	27F	CXA2520-0000-000N00P427F	
			Q2	2100	2379		CXA2520-0000-000N00Q227H		CXA2520-0000-000N00Q227F	
			M4	1485	1682		CXA2520-0000-000N0UM427H	27F	CXA2520-0000-000N0UM427F	
2700 K	90	95	N2	1590	1801	27H	CXA2520-0000-000N0UN227H		CXA2520-0000-000N0UN227F	
			N4	1710	1937		CXA2520-0000-000N0UN427H		CXA2520-0000-000N0UN427F	
	93 9			K4	1290	1436		CXA2520-0000-000N0YK427H		CXA2520-0000-000N0YK327F
		95	M2	1380	1563	27H	CXA2520-0000-000N0YM227H	27F	CXA2520-0000-000N0YM227F	
			M4	1485	1682		CXA2520-0000-000N0YM427H		CXA2520-0000-000N0YM427F	

- Cree maintains a tolerance of ±7% on flux and power measurements, ±0.005 on chromaticity (CCx, CCy) measurements and a tolerance of ±2 on CRI measurements.
- \* Flux values @ 25 °C are calculated and for reference only.



# FLUX CHARACTERISTICS, ANSI WHITE ORDER CODES AND BINS ( $I_F = 550 \text{ mA}$ , $T_J = 85 \text{ °C}$ )

The following tables provide order codes for XLamp CXA2520 LEDs. For a complete description of the order code nomenclature, please reference Bin and Order Code Formats (page 16).

сст				Base Order Cod lin. Luminous F @ 550 mA		Chromaticity Regions	Order Code		
Range	Min	Тур	Group	Flux (lm) @ 85 °C	Flux (lm) @ 25 °C*	, ,			
			Q4	2260	2560		CXA2520-0000-000N00Q40E1		
	70	75	R2	2420	2741	1A0, 1B0, 1C0, 1D0	CXA2520-0000-000N00R20E1		
6500 K			R4	2600	2916		CXA2520-0000-000N00R40E1		
0300 K			Q2	2100	2379		CXA2520-0000-000N0HQ20E1		
	80		Q4	2260	2560	1A0, 1B0, 1C0, 1D0	CXA2520-0000-000N0HQ40E1		
			R2	2420	2741		CXA2520-0000-000N0HR20E1		
	70		Q4	2260	2560		CXA2520-0000-000N00Q40E2		
		70	70	75	R2	2420	2741	2A0, 2B0, 2C0, 2D0	CXA2520-0000-000N00R20E2
5700 K			R4	2600	2916		CXA2520-0000-000N00R40E2		
3700 K	80		Q2	2100	2379		CXA2520-0000-000N0HQ20E2		
		80	80		Q4	2260	2560	2A0, 2B0, 2C0, 2D0	CXA2520-0000-000N0HQ40E2
			R2	2420	2741		CXA2520-0000-000N0HR20E2		
			Q4	2260	2560		CXA2520-0000-000N00Q40E3		
	70	75	R2	2420	2741	3A0, 3B0, 3C0, 3D0	CXA2520-0000-000N00R20E3		
			R4	2600	2916		CXA2520-0000-000N00R40E3		
			Q2	2100	2379		CXA2520-0000-000N0HQ20E3		
5000 K	80		Q4	2260	2560	3A0, 3B0, 3C0, 3D0	CXA2520-0000-000N0HQ40E3		
			R2	2420	2741		CXA2520-0000-000N0HR20E3		
			N4	1710	1937		CXA2520-0000-000N0UN40E3		
	90	95	P2	1830	2073	3A0, 3B0, 3C0, 3D0	CXA2520-0000-000N0UP20E3		
			P4	1965	2226		CXA2520-0000-000N0UP40E3		

- Cree maintains a tolerance of ±7% on flux and power measurements, ±0.005 on chromaticity (CCx, CCy) measurements and a tolerance of ±2 on CRI measurements.
- \* Flux values @ 25 °C are calculated and for reference only.



# FLUX CHARACTERISTICS, ANSI WHITE ORDER CODES AND BINS (I $_{\scriptscriptstyle F}$ = 550 mA, T $_{\scriptscriptstyle J}$ = 85 °C) - CONTINUED

сст	CI	SI .		Base Order Cod in. Luminous F @ 550 mA		Chromaticity Regions	Order Code							
Range	Min Typ		Group	Flux (lm) @ 85 °C	Flux (lm) @ 25 °C*									
	70 7		Q2	2100	2379		CXA2520-0000-000N00Q20E5							
		75	Q4	2260	2560	5A0, 5B0, 5C0, 5D0	CXA2520-0000-000N00Q40E5							
			R2	2420	2741		CXA2520-0000-000N00R20E5							
			Q2	2100	2379		CXA2520-0000-000N0HQ20E5							
4000 K	80		Q4	2260	2560	5A0, 5B0, 5C0, 5D0	CXA2520-0000-000N0HQ40E5							
			R2	2420	2741		CXA2520-0000-000N0HR20E5							
			N2	1590	1801		CXA2520-0000-000N0UN20E5							
	90 9	90	90	90	90	90	90	90	95	N4	1710	1937	5A0, 5B0, 5C0, 5D0	CXA2520-0000-000N0UN40E5
				P2	1830	2073		CXA2520-0000-000N0UP20E5						
			P4	1965	2226		CXA2520-0000-000N00P40E6							
	80		Q2	2100	2379	6A0, 6B0, 6C0, 6D0	CXA2520-0000-000N00Q20E6							
3500 K			Q4	2260	2560		CXA2520-0000-000N00Q40E6							
3500 K			M4	1485	1685		CXA2520-0000-000N0YM40E6							
	93	95	N2	1590	1801	6A0, 6B0, 6C0, 6D0	CXA2520-0000-000N0YN20E6							
			N4	1710	1937		CXA2520-0000-000N0YN40E6							
			P4	1965	2226		CXA2520-0000-000N00P40E7							
	80		Q2	2100	2379	7A0, 7B0, 7C0, 7D0	CXA2520-0000-000N00Q20E7							
			Q4	2260	2535		CXA2520-0000-000N00Q40E7							
			N2	1590	1801		CXA2520-0000-000N0UN20E7							
3000 K	90	95	N4	1710	1937	7A0, 7B0, 7C0, 7D0	CXA2520-0000-000N0UN40E7							
			P2	1830	2073		CXA2520-0000-000N0UP20E7							
			M2	1380	1563		CXA2520-0000-000N0YM40E7							
	93	95	M4	1485	1682	7A0, 7B0, 7C0, 7D0	CXA2520-0000-000N0YN20E7							
			N2	1590	1801		CXA2520-0000-000N0YP20E7							

- Cree maintains a tolerance of ±7% on flux and power measurements, ±0.005 on chromaticity (CCx, CCy) measurements and a tolerance of ±2 on CRI measurements.
- \* Flux values @ 25 °C are calculated and for reference only.



# FLUX CHARACTERISTICS, ANSI WHITE ORDER CODES AND BINS (I $_{\scriptscriptstyle F}$ = 550 mA, T $_{\scriptscriptstyle J}$ = 85 °C) - CONTINUED

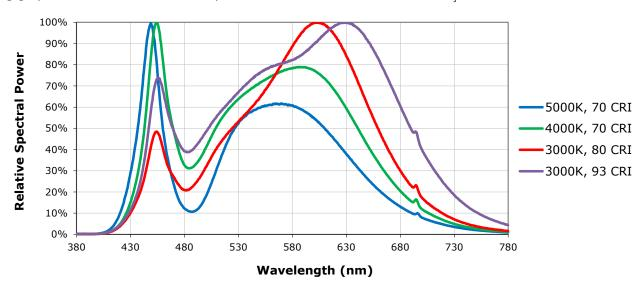
ССТ	CI	Base Order Codes CRI Min. Luminous Flux @ 550 mA		Chromaticity Regions	Order Code		
Range	Min	Тур	Group	Flux (lm) @ 85 °C	Flux (lm) @ 25 °C*		
			P2	1830	2073		CXA2520-0000-000N00P20E8
	80		P4	1965	2226	8A0, 8B0, 8C0, 8D0	CXA2520-0000-000N00P40E8
			Q2	2100	2379		CXA2520-0000-000N00Q20E8
	90		M4	1485	1682	8A0, 8B0, 8C0, 8D0	CXA2520-0000-000N0UM40E8
2700 K		95	N2	1590	1801		CXA2520-0000-000N0UN20E8
			N4	1710	1937		CXA2520-0000-000N0UN40E8
			K4	1290	1436		CXA2520-0000-000N0YM20E8
	93	95	M2	1380	1563	8A0, 8B0, 8C0, 8D0	CXA2520-0000-000N0YM40E8
			M4	1485	1682		CXA2520-0000-000N0YN40E8

- Cree maintains a tolerance of ±7% on flux and power measurements, ±0.005 on chromaticity (CCx, CCy) measurements and a tolerance of ±2 on CRI measurements.
- \* Flux values @ 25 °C are calculated and for reference only.



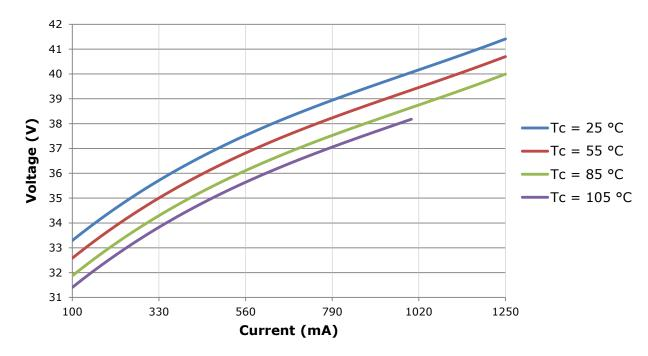
## RELATIVE SPECTRAL POWER DISTRIBUTION ( $I_F = 550 \text{ mA}, T_J = 85 \text{ °C}$ )

The following graph is the result of a series of pulsed measurements at 550 mA and  $T_1 = 85$  °C.



#### **ELECTRICAL CHARACTERISTICS**

The following graph is the result of a series of steady-state measurements.



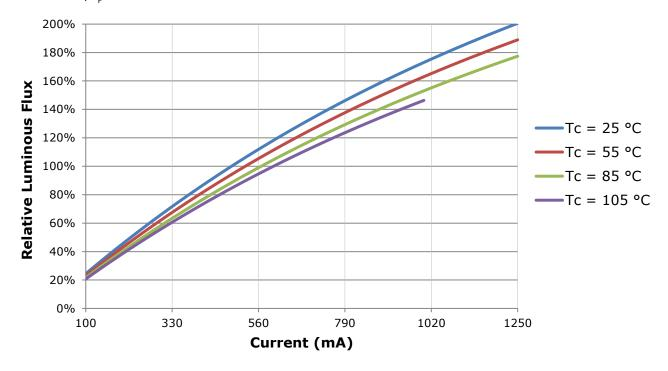


#### **RELATIVE LUMINOUS FLUX**

The relative luminous flux values provided below are the ratio of:

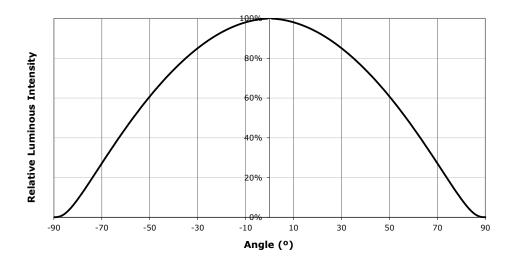
- · Measurements of CXA2520 at steady-state operation at the given conditions, divided by
- Flux measured during binning, which is a pulsed measurement at 550 mA at  $T_1 = 85$  °C.

For example, at steady-state operation of Tc = 55 °C,  $I_F$  = 1020 mA, the relative luminous flux ratio is 160% in the chart below. A CXA2520 LED that measures 2100 lm during binning will deliver 3300 lm (2100 \* 1.6) at steady-state operation of Tc = 55 °C,  $I_F$  = 1020 mA.





#### **TYPICAL SPATIAL DISTRIBUTION**



# PERFORMANCE GROUPS - BRIGHTNESS ( $I_F = 550 \text{ mA}$ , $T_J = 85 \text{ °C}$ )

XLamp CXA2520 LEDs are tested for luminous flux and placed into one of the following bins.

Group Code	Min. Luminous Flux @ 550 mA	Max. Luminous Flux @ 550 mA
K4	1290	1380
M2	1380	1485
M4	1485	1590
N2	1590	1710
N4	1710	1830
P2	1830	1965
P4	1965	2100
Q2	2100	2260
Q4	2260	2420
R2	2420	2600
R4	2600	2780
S2	2780	2990



## PERFORMANCE GROUPS - CHROMATICITY (T<sub>1</sub> = 85 °C)

XLamp CXA2520 LEDs are tested for chromaticity and placed into one of the regions defined by the following bounding coordinates.

EasyWhi	te Color Ter	nperatures	– 4-Step
Code	ССТ	х	У
		0.3253	0.3325
65F	6500 K	0.3249	0.3439
03F	0300 K	0.3331	0.3514
		0.3330	0.3393
		0.3097	0.3196
57F	5700 K	0.3079	0.3297
3/1	3700 K	0.3164	0.3382
		0.3176	0.3275
		0.3407	0.3459
50F	5000 K	0.3415	0.3586
301	5000 K	0.3499	0.3654
		0.3484	0.3521
	4000 K	0.3744	0.3685
40F		0.3782	0.3837
401		0.3912	0.3917
		0.3863	0.3758
		0.3981	0.3800
35F	3500 K	0.4040	0.3966
335	3300 K	0.4186	0.4037
		0.4116	0.3865
		0.4242	0.3919
205	2000 K	0.4322	0.4096
30F	3000 K	0.4449	0.4141
		0.4359	0.3960
		0.4475	0.3994
275	2700 1/	0.4573	0.4178
27F	2700 K	0.4695	0.4207
		0.4589	0.4021

EasyWhi	te Color Ter	nperatures	– 2-Step
Code	ССТ	х	у
		0.3429	0.3507
50H	5000 K	0.3434	0.3571
эип	3000 K	0.3475	0.3604
		0.3469	0.3539
		0.3784	0.3741
40H	4000 K	0.3804	0.3818
40H	4000 K	0.3867	0.3857
		0.3844	0.3778
	3500 K	0.4030	0.3857
35H		0.4061	0.3941
3311	3300 K	0.4132	0.3976
		0.4099	0.3890
		0.4291	0.3973
30H	3000 K	0.4333	0.4062
30П	3000 K	0.4395	0.4084
		0.4351	0.3994
		0.4528	0.4046
27H	2700 K	0.4578	0.4138
2/∏	2700 K	0.4638	0.4152
		0.4586	0.4060



# PERFORMANCE GROUPS - CHROMATICITY ( $T_1 = 85$ °C) - CONTINUED

	ANSI White Bins							
Code	ССТ	Bin Code	x	У				
			0.3048	0.3207				
		1A0	0.3130	0.3290				
		IAU	0.3144	0.3186				
			0.3068	0.3113				
			0.3028	0.3304				
		1B0	0.3115	0.3391				
			0.3130	0.3290				
0E1	6500 K		0.3048	0.3207				
UEI	6500 K		0.3115	0.3391				
			0.3205	0.3481				
		100	0.3213	0.3373				
			0.3130	0.3290				
			0.3130	0.3290				
		1D0	0.3213	0.3373				
		100	0.3221	0.3261				
			0.3144	0.3186				

ANSI White Bins					
Code	ССТ	Bin Code	x	У	
	5700 K	2A0	0.3215	0.3350	
			0.3290	0.3417	
			0.3290	0.3300	
			0.3222	0.3243	
		2B0	0.3207	0.3462	
			0.3290	0.3538	
			0.3290	0.3417	
0E2			0.3215	0.3350	
UEZ		2C0	0.3290	0.3538	
			0.3376	0.3616	
			0.3371	0.3490	
			0.3290	0.3417	
		2D0	0.3290	0.3417	
			0.3371	0.3490	
			0.3366	0.3369	
			0.3290	0.3300	

ANSI White Bins				
Code	ССТ	Bin Code	x	У
	5000 K	3A0	.3371	.3490
			.3451	.3554
			.3440	.3427
			.3366	.3369
		3B0	.3376	.3616
			.3463	.3687
			.3451	.3554
0E3			.3371	.3490
UE3		3C0	.3463	.3687
			.3551	.3760
			.3533	.3620
			.3451	.3554
		3D0	.3451	.3554
			.3533	.3620
			.3515	.3487
			.3440	.3427

ANSI White Bins				
Code	ССТ	Bin Code	х	У
	4000 K	5A0	.3670	.3578
			.3702	.3722
			.3825	.3798
			.3783	.3646
		5B0	.3702	.3722
			.3736	.3874
			.3869	.3958
055			.3825	.3798
0E5		5C0	.3825	.3798
			.3869	.3958
			.4006	.4044
			.3950	.3875
		5D0	.3783	.3646
			.3825	.3798
			.3950	.3875
			.3898	.3716

ANSI White Bins				
Code	ССТ	Bin Code	х	У
	3500 K	6A0	.3889	.3690
			.3941	.3848
			.4080	.3916
			.4017	.3751
055		6B0	.3941	.3848
			.3996	.4015
			.4146	.4089
			.4080	.3916
0E6		6C0	.4080	.3916
			.4146	.4089
			.4299	.4165
			.4221	.3984
		6D0	.4017	.3751
			.4080	.3916
			.4221	.3984
			.4147	.3814

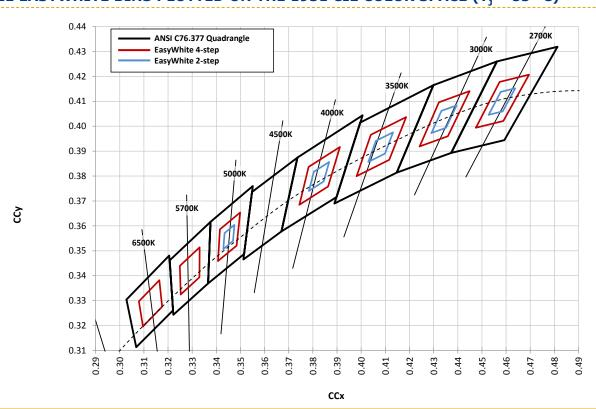


# PERFORMANCE GROUPS - CHROMATICITY ( $T_1 = 85$ °C) - CONTINUED

ANSI White Bins				
Code	ССТ	Bin Code	x	У
		7A0	.4147	.3814
			.4221	.3984
			.4342	.4028
			.4259	.3853
		7B0	.4221	.3984
			.4299	.4165
	3000 K		.4430	.4212
057			.4342	.4028
0E7		7C0	.4342	.4028
			.4430	.4212
			.4562	.4260
			.4465	.4071
		7D0	.4259	.3853
			.4342	.4028
			.4465	.4071
			.4373	.3893

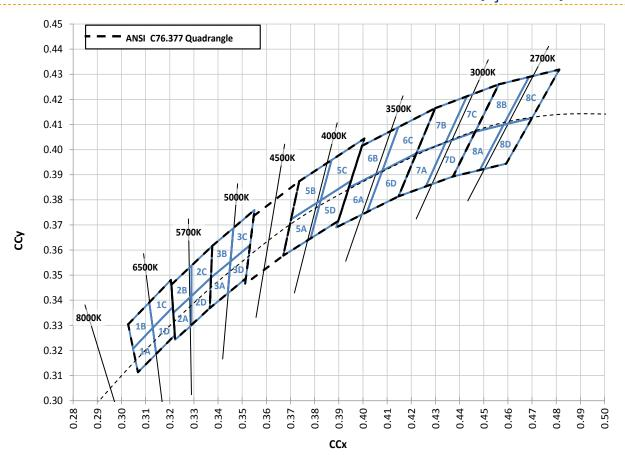
ANSI White Bins				
Code	ССТ	Bin Code	x	у
	2700 K	8A0	.4373	.3893
			.4465	.4071
			.4582	.4099
			.4483	.3919
0E8		8B0	.4465	.4071
			.4562	.4260
			.4687	.4289
			.4582	.4099
		8C0	.4582	.4099
			.4687	.4289
			.4813	.4319
			.4700	.4126
		8D0	.4483	.3919
			.4582	.4099
			.4700	.4126
			.4593	.3944

### CREE EASYWHITE BINS PLOTTED ON THE 1931 CIE COLOR SPACE (T, = 85 °C)





## CREE ANSI WHITE BINS PLOTTED ON THE 1931 CIE COLOR SPACE (T, = 85 °C)

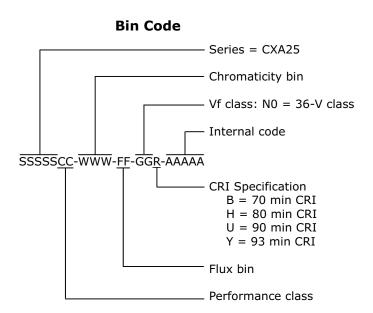




#### **BIN AND ORDER CODE FORMATS**

Bin codes and order codes are configured as follows:

# Series = CXA25 Internal code CRI Specification 0 = Standard CRI H = 80 min CRI U = 90 min CRI Y = 93 min CRI Y = 93 min CRI Kit code Vf class: N0 = 36-V class Performance class



#### **MECHANICAL DIMENSIONS**

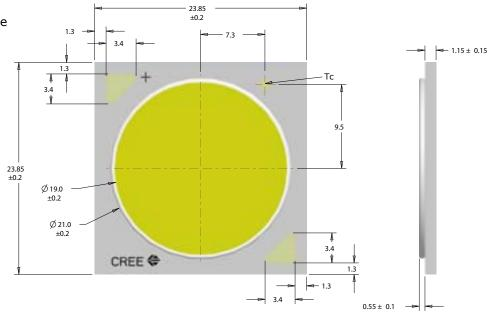
Dimensions are in mm.

Tolerances unless otherwise

specified:

.xxx 
$$\pm$$
 .010

$$x^{\circ} \pm 1^{\circ} \times \pm .10$$





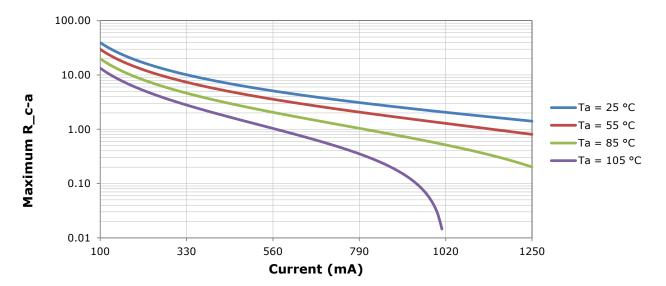
#### THERMAL DESIGN

The CXA family of LED arrays can include over a hundred different LED die inside one package, and thus over a hundred different junction temperatures  $(T_j)$ . Cree has intentionally removed junction-temperature-based operating limits and replaced the commonplace maximum  $T_j$  calculations with maximum ratings based on forward current  $(I_F)$  and case temperature (Tc). No additional calculations are required to ensure the CXA LED is being operated within its designed limits. Please refer to page 2 for the Operating Limit specification.

Cree has measured the temperature at the bottom of the package, commonly referred to as the solder point  $(T_{SP})$ , and found this value to be equivalent to the temperature at the Tc location at the top of the package once the LED has reached thermal equilibrium. There is no need to calculate for  $T_J$  inside the package, as the thermal management design process, specifically from  $T_{SP}$  to ambient  $(T_a)$ , remains identical to any other LED component. For more information on thermal management of Cree XLamp LEDs, please refer to the XLamp Thermal Management application note at www.cree.com/xlamp\_app\_notes/thermal\_management. For CXA soldering recommendations and more information on thermal interface materials (TIM) and connection methods, please refer to the Cree XLamp CXA Family LEDs soldering and handling document at www.cree.com/xlamp\_app\_notes/CXA\_SH.

To keep the CXA2520 LED at or below the maximum rated Tc, the case to ambient temperature thermal resistance ( $R_c$ -a) must be at or below the maximum  $R_c$ -a value shown on the following graph, depending on the operating environment. The y-axis in the graph is a base 10 logarithmic scale.

As the figure at right shows, the  $R_c$ -a value is the sum of the thermal resistance of the TIM ( $R_t$ ) plus the thermal resistance of the heat sink ( $R_t$ ).





#### **NOTES**

#### **Lumen Maintenance Projections**

Cree now uses standardized IES LM-80-08 and TM-21-11 methods for collecting long-term data and extrapolating LED lumen maintenance. For information on the specific LM-80 data sets available for this LED, refer to the public LM-80 results document at www.cree.com/xlamp\_app\_notes/LM80\_results.

Please read the XLamp Long-Term Lumen Maintenance application note at www.cree.com/xlamp\_app\_notes/lumen\_maintenance for more details on Cree's lumen maintenance testing and forecasting. Please read the XLamp Thermal Management application note at www.cree.com/xlamp\_app\_notes/thermal\_management for details on how thermal design, ambient temperature, and drive current affect the LED junction temperature.

#### **RoHS Compliance**

The levels of RoHS restricted materials in this product are below the maximum concentration values (also referred to as the threshold limits) permitted for such substances, or are used in an exempted application, in accordance with EU Directive 2011/65/EC (RoHS2), as implemented January 2, 2013. RoHS Declarations for this product can be obtained from your Cree representative or from the Product Documentation sections of www.cree.com.

#### **REACh Compliance**

REACh substances of high concern (SVHCs) information is available for this product. Since the European Chemical Agency (ECHA) has published notice of their intent to frequently revise the SVHC listing for the foreseeable future, please contact a Cree representative to insure you get the most up-to-date REACh SVHC Declaration. REACh banned substance information (REACh Article 67) is also available upon request.

#### **UL Recognized Component**

Level 4 enclosure consideration. The LED package or a portion thereof has been investigated as a fire and electrical enclosure per ANSI/UL 8750.

#### **Vision Advisory Claim**

Users should be cautioned not to stare at the light of this LED product. The bright light can damage the eye.



#### **PACKAGING**

Cree CXA2520 LEDs are packaged in trays of 20. Five trays are sealed in an anti-static bag and placed inside a carton, for a total of 100 LEDs per carton. Each carton contains 100 LEDs from the same performance bin.

